

PENNAR INDUSTRIES LIMITED

FY'24 INVESTOR PRESENTATION



Disclaimer

This presentation and the accompanying slides (the "Presentation") have been prepared by Pennar Industries Limited ("Pennar" or the "Company") solely for information purposes and do not constitute an offer to sell or, recommendation or solicitation of an offer to subscribe for or purchase any securities and nothing contained herein shall form the basis of any contract or commitment whatsoever.

The information contained in this Presentation should be considered in the context of the circumstances prevailing at the time and has not been, and will not be, updated to reflect material developments which may occur after the date of the Presentation. The information set out herein may be subject to updating, completion, revision, verification and amendment and such information may change materially. This presentation is based on the economic, regulatory, market and other conditions as in effect on the date hereof. It should be understood that subsequent developments may affect the information contained in this presentation, which neither the Company nor its affiliates, advisors or representatives are under an obligation to update, revise or affirm.

You acknowledge and agree that the Company and/or its affiliated companies and/or their respective employees and/or agents have no responsibility or liability (express or implied) whatsoever and howsoever arising (including, without limitation for any claim, proceedings, action, suits, losses, expenses, damages or costs) which may be brought against or suffered by any person as a result of acting in reliance upon the whole or any part of the contents of this Presentation and neither the Company, its affiliated companies nor their respective employees or agents accepts any liability for any error, omission or misstatement, negligent or otherwise, in this Presentation and any liability in respect of the Presentation or any inaccuracy therein or omission therefrom which might otherwise arise is hereby expressly disclaimed.

Certain statements contained in this Presentation may be statements of the Company's beliefs, plans and expectations about the future and other forward looking statements that are based on management's current expectations or beliefs as well as a number of assumptions about the Company's operations and factors beyond the Company's control or third party sources and involve known and unknown risks and uncertainties that could cause actual results to differ materially from those contemplated by the relevant forward looking statements. Forward looking statements contained in this Presentation regarding past trends or activities should not be taken as a representation that such trends or activities will continue in the future. There is no obligation to update or revise any forward looking statements, whether as a result of new information, future events or otherwise. You should not place undue reliance on forward looking statements, which speak only as of the date of this Presentation.

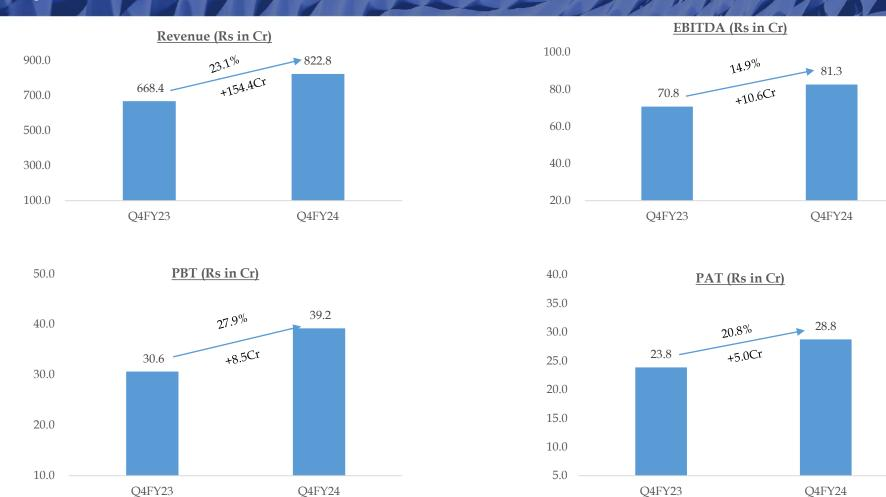


Discussion Summary

- Key metrics
- Results Update
- ❖ Diversified Engineering Company With End-To-End Capabilities
- ❖ FY24 Business Highlights segment wise
- Robust Manufacturing Facilities & Strong Sales Network
- Shareholding Structure



Key Metrics (Q4FY24) - Growth





Results Update

Particulars (Rs. in Crs)	Q4 FY24	Q4 FY23	YoY %	FY24	FY23	YoY%
Revenue From Operations (Net of Taxes)	822.80	668.43	23.09%	3,130.57	2,894.62	8.15%
COGS	518.28	405.03	27.96 %	1,937.72	1,801.40	7.57%
Gross Profit	321.00	265.78	20.78%	1,233.16	1,126.65	9.45%
Employee Expenses	80.15	81.84	-2.07 %	309.97	310.31	-0.11%
Other Expenses	159.54	113.18	40.96%	609.91	561.72	8.58%
EBITDA	81.31	70.76	14.91%	313.28	254.62	23.04%
Depreciation	15.97	17.26	-7.47 %	66.50	64.97	2.35%
Finance Cost	26.17	22.87	14.43%	115.36	91.21	26.48%
PBT	39.17	30.63	27.88%	131.42	98.44	33.50%
PBT Margin %	4.76%	4.58%	18bps	4.20%	3.40%	80bps
Tax expense	10.36	6.78	52.80%	33.07	23.01	43.72%
PAT	28.81	23.85	20.80%	98.35	75.43	30.39%
PAT Margin %	3.50%	3.57%	36bps	3.14%	2.61%	69 bps



Diversified Engineering Company With End-To-End Capabilities

Wide Spectrum of Engineered Products & Customised Turnkey Engineering Solutions Across Diverse Industries

Strong Pedigree 1,000+ 500+ 13 4,800+ 40+ & Engineering **Engineered Manufacturing Customers Across Employee** Years of Excellence **Products Industries Plants** Base experience **Engineered Products* Engineering Solutions** Extensive Product** & Service Leading player in Pre-Engineered Buildings, Wide range of customised engineering Offerings Designing & Engineering Services with presence products catering to diverse sectors in USA Strong designing & manufacturing capabilities Construction & **Exposure to High** Pre-**Tubes Automobiles** White Goods **Railways** Infrastructure **Growth Sectors Engineered Ascent Buildings Enertech Pennar and** Pennar GmbH **Pennar Global Subsidiaries Pennar Global Metals Pennar Metals** Cadnum **Pennar Investments**

Prominent Clientele From Diverse Sectors













LARSEN & TOUBRO







Diversified Engineering - FY24 Highlights

- Steel Products and Profiles
- Railways & Assembly sub parts
- Industrial Comp
- Precision Tubes
- > BIW
- Metal/Structural Based Engineering Services
- ➤ BIM (Building Information Modelling)

- ✓ The Diversified Engineering revenue for FY24 is Rs. 1,641.37 crore compared to Rs. 1,511.29 crore in FY23, up by 8.61%
- ✓ Steel Products, Railways, Tubes, BIW and Boilers business units have increased revenue.



Custom Designed Building Solutions & Auxiliaries - FY24 Highlights

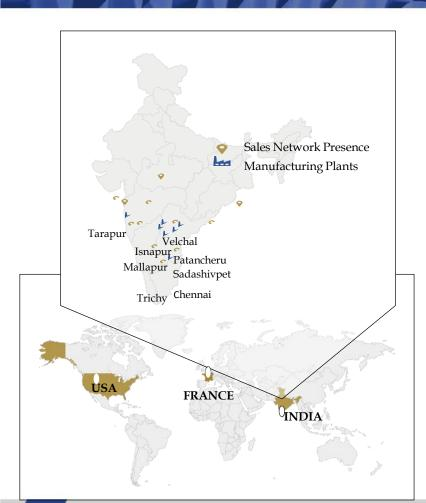
Pre Engineered Buildings

Structural Steel

- ✓ The Custom Designed Building Solutions & Auxiliaries revenue for FY24 is Rs. 1,583.91 crore compared to Rs. 1,505.01 crore in FY23, up by 5.24%.
- ✓ The order book of PEB India is Rs. 750 Cr and Ascent is USD 44 Mn.
- ✓ Pre engineered Building revenue in India has increased during the year.



Robust Manufacturing Facilities & Strong Sales Network

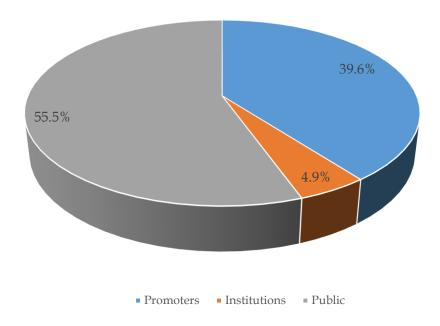


Major Location	Products		
Patancheru, Telangana	Press Components, Profiles, ESP / Building Products, Solar, Railway Components, CRSS, Fabrication		
Chennai , Tamil Nadu	Coaches, Auto Profiles, Components / Hydraulics, Building Products, Body in white		
Isnapur, Telangana	CRSS, ERW / CDW Tubes, Profiles, Solar		
Velchal , Telangana	Strip Galvanizing, Hot Dip Galvanizing, Pre engineered building systems		
Tarapur , Maharashtra	Solar, Building Products, Auto Profiles, ESP		
Sadashivpet,	Pre-Engineered Building Systems, Steel structures and		
Telangana	Photo voltaic Module		
Trichy, Tamil Nadu	Boilers		
Mallapur, Hyderabad	Fuel Additives, Water Treatment Chemicals & Solutions		
Tennessee, USA	Metal Buildings		
Chicago, USA	Tubes		
France	Auto & Aerospace		



Shareholding Structure

Shareholding % as on 31-03-2024



Source: BSE



Thank You

